











Pacific DOOR STYLE

IRON ORE PAINTED FINISH

MAPLE WOOD SPECIES

BAR PULL P-108
CABINET PULLS










MODERN TEXT FRAMELESS CABINETRY COLLECTION











The solid core panels are coated and thermally fused in order to obtain superior protection against abrasion, moisture and impact.

A warm undercoat of polyurethane is applied to the surface to prevent cracking and delamination. Three acrylic coats with glossy a finish are then applied with heat and polymerized with UV rays, producing a hardened surface.

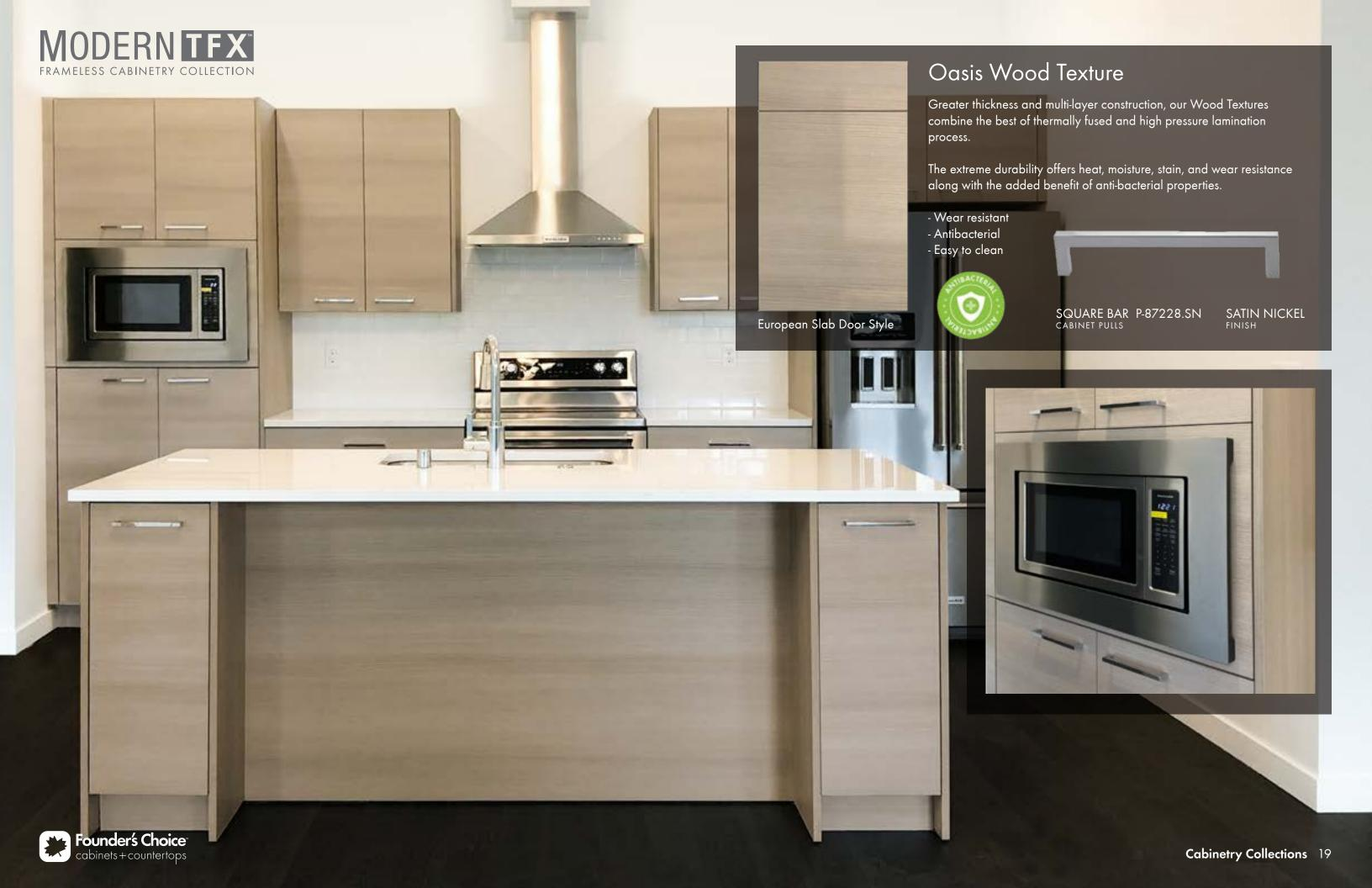
- Wear resistant
- Antibacterial

European Slab Door Style

- Easy to clean



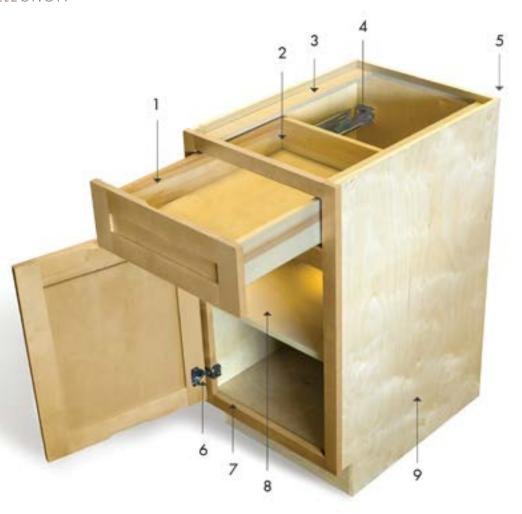




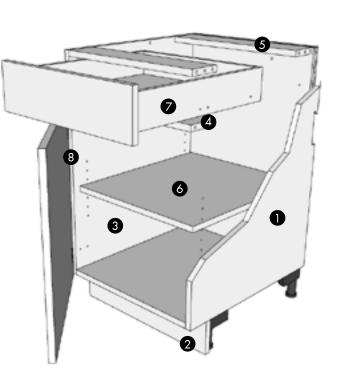
(RAFTSMAN)



- 1 Solid Hardwood Drawer Boxes
- 2 Dove-tailed Joints
- 3 I-beam Construction
- 4 Undermount Drawer Guides
- 5 Dadoed, Glued, and Nailed
- 6 Six-Way Adjustable Hinge
- 7 Solid Hardwood Face Frame
- 8 Plywood Shelves



- 1. 3/4" Box
- 2. 3/4" Toe Board
- Color Matching Interior/Exterior
- Glue In Dowel
- Full width support beams
- Color Matching Shelves
- Dove-tailed Drawer Boxes
 - Under-mount "Soft Close" Drawer Guides
- 6-Way Adjustable Door Hinge
 - Adjustable Softness Tension
 - 110-degree door opening.





Quality Control

Three Inspections: 1. Raw Materials

2. Construction 3. Finish Quality



Plywood Boxes

We utilize plywood as it is the most durable wood product available.



I-Beam Construction

Lateral plywood above the drawer box keeps our cabinets rigid, stronger, and longer lasting.



Dovetail Drawer Boxes

Dovetails not only look nice, they are the strongest joint we can use in our solid wood drawer boxes.



Interlocking Alignment System

To achieve a sleek modern look, square is key. That's why we have integrated a 3 point interlocking alignment and support system into all our Modern Frameless base cabinets.

- A. Modular Alignment
- Integrated Structural Cleat
- C. Adjustable Base Support













































RUSTON RAISED PANEL DOOR STYLE









BRIDGEPORT FLAT PANEL DOOR STYLE





MCCORMICK RAISED PANEL DOOR STYLE









REGENT RAISED PANEL DOOR STYLE











ALDER WOOD SPECIES

Alder has a straight fine textured grain similar to cherry and maple. Although classified as a hardwood, it is moderately light in weight and softer than other species, therefore, care must be taken as it may dent and mar easily. Alder may exhibit grain and color variations, sapwood can be distinguishable from heartwood, and light pink knots are sometimes present.



BEECH WOOD SPECIES

Beech wood is primarily reddish-brown in color and slightly coarse with conspicuous rays and tiny lines resembles those found in maple and birch wood. It is revered for its rigidity and compatibility with stains.



CHERRY WOOD SPECIES

Cherry is an elegant, multi-colored hardwood, which may contain small knots and pin holes. Natural or light stains accent these color variations making a distinctive statement in a kitchen.



HICKORY WOOD SPECIES

Hickory is a strong open-grained wood known for its wide variation in color. It is not uncommon to see doors or parts of doors that range in colors from light to a deep brown when finished in light or natural stains. Darker stains will mildly tone these color variations. These characteristics are what make each hickory



MAPLE WOOD SPECIES

Maple is a strong, open grained wood that is off white in color, although it contains light hues of yellowish brown and pink. Maple occasionally contains tan or small dark mineral streaks.



RED OAK WOOD SPECIES

Oak is a strong, open grained wood that has a range in color of white, yellow, and pink undertones. It is sometimes streaked with green, yellow, and black mineral deposits that may contain some wide grain.



WHITE OAK WOOD SPECIES

White oak is similar to red oak in its structure but the color range in color is more yellows and browns.

DESIGN NOTE: Red and white oak staining will yield different results. If you plan on using stains on the darker end of the spectrum, you may not notice any real difference between the two.







PEPPERCORN

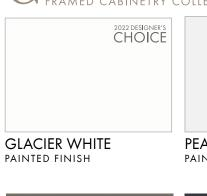
PAINTED FINISH


2022 DESIGNER'S CHOICE

GAUNTLET GRAY

PAINTED FINISH











REPOSE GRAY

PAINTED FINISH



BISCUIT

PAINTED FINISH

PAINTED FINISH

STAINED FINISH

STAINED FINISH



NATURAL STAINED FINISH

SLATE

PAINTED FINISH

RUSTIC ALDER

STAINED FINISH

CHESTNUT

STAINED FINISH



IRON ORE

PAINTED FINISH



PAINTED FINISH









NATURAL STAINED FINISH

STAINED FINISH

CAPPUCCINO

PAINTED FINISH







STAINED FINISH

ASH

STAINED FINISH



NATURAL STAINED FINISH

STAINED FINISH



NATURAL STAINED FINISH



NATURAL STAINED FINISH










MOCHA



JAVA STAINED FINISH


ESPRESSO V.2 STAINED FINISH







Grain Options Available for Slab Doors



Horizontal Grain



Vertical Grain



Modern 3-Piece




Shaker 5-Piece

TEXTURES













DESIGN EFFECTS

A two-tone color combination can add a level of sophistication and attention to detail while not adding complexity to your modern design.

This can be achieved by choosing a lighter color for your upper and a darker color for your base cabinetry.

The same goes for exterior and interior as shown in the following examples.













WOOD GRAIN



3AT White Bohemia TEXTURED WOOD GRAIN



16N Fresno TEXTURED WOOD GRAIN



74V Stella TEXTURED WOOD GRAIN



3AE Oasis



TEXTURED WOOD GRAIN





98V Aurora TEXTURED WOOD GRAIN



84V Denver TEXTURED WOOD GRAIN



008 **Bello** TEXTURED WOOD GRAIN



5AE **Walnut** TEXTURED WOOD GRAIN



97V Colorado TEXTURED WOOD GRAIN



17N **Joplin** TEXTURED WOOD GRAIN



4AE Eternity TEXTURED WOOD GRAIN



75V **Jet Oak** TEXTURED WOOD GRAIN



231 Blackwood TEXTURED WOOD GRAIN

SOLID COLORS



25391 Ultra White
HIGH GLOSS | ULTRA MATTE | SOFT



25019 **Light Grey** HIGH GLOSS | ULTRA MATTE



15R **Coco**



25321 **Volcanic**HIGH GLOSS | ULTRA MATTE



40Y Mineral SOFT



22099 Anthracite HIGH GLOSS | ULTRA MATTE



71A Tower




25066 Black HIGH GLOSS | ULTRA MATTE

SPECIALTY ACCENTS



98Q Salt Spike



97Q Pepper Spike



70F **Fabric**



12G Cancun Linen



72Y White Marble



06F Concrete



1 AT Black Marble













Factory Showrooms

TACOMA

3002 South Mullen St Tacoma, WA 98409 253.627.8396

TUMWATER

5113 Capitol Boulevard SE Tumwater, WA 98501 360.362.8539

McKinley Manufacturing Facility

6002 E McKinley Ave Tacoma, WA 98404 253.475.5544

















